



LS ULTRACAPACITOR



New-generation Energy Storage Devices with Great Power and Reliability




Contact Information | E-mail : sp.jeong@lsmaterials.co.kr

LS Mtron Hi-tech center, 39, 116 beon-gil, LS-ro, Dongan-gu, Anyang-si, Gyeonggi-do, 14118, Korea

© 2021 LS Materails Co., Ltd. All right reserved. This product or document is protected by copyright and distributed under licenses restricting its use, copying, distribution, and decompilation. No part of this product or document may be reproduced in any form by any means without prior written authorization of LS Materials and its licensors, if any.







LS ULTRACAPACITOR

LS Ultracapacitor energy storage devices are positioned between conventional electrolytic capacitors and rechargeable batteries.

LS Ultracapacitors feature high power, high energy, reliability and long life which enables use in a variety of applications such as back-up power, auxiliary power, instantaneous power compensation and peak power compensation.

- · Rated voltage : up to 3.0V
- · High power performance (vs. Battery)
- · High energy performance (vs. Conventional electrolytic capacitor)
- · Environmentally friendly
- · Maintenance-free
- · Wide operating temperature range (- 40° C ~ + 65° C)

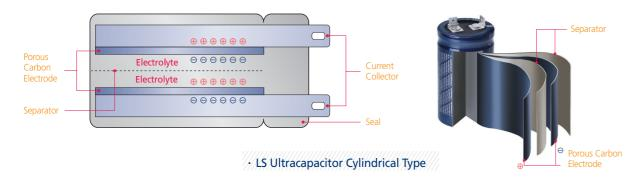


Introduction to LS Ultracapacitor Technology

Ultracapacitor VS LIB

Structure

An Ultracapacitor consists of two electrodes immersed in an electrolyte and a separator which prevents the charge from moving between two electrodes of opposite polarity.



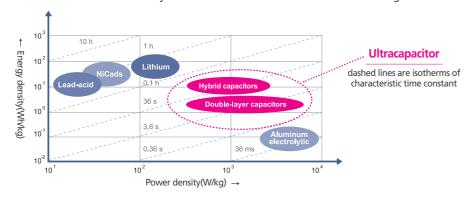
LS Materials provides optimal package design to provide the best in performance and reliability.

High Energy & High Power

Ultracapacitors are unique energy storage devices offering high power and high energy simultaneously, compared with conventional electrolytic capacitors and batteries. The high energy stored by Ultracapacitors in comparison to conventional electrolytic capacitors is derived from activated carbon electrode material having the extremely high surface area and the short distance of charge separation created by the opposite charges in the interface between electrode and electrolyte.



High power, long shelf and cycle life performance of Ultracapacitors originate in the energy storage mechanism differing from batteries. With batteries, energy is stored and released via chemical reaction inside electrode material that causes degradation of the entire system. On the other hand, Ultracapacitors use physical charge separation phenomena between the charge on an electrode and ions in electrolyte at the interface. Since the charge and discharge processes are purely physical and highly reversible, Ultracapacitors can release energy much faster and with more power compared to batteries which rely on slow chemical reactions and can be cycled hundreds of thousands of times without significant effect on performance.



Ultracapacitor



Fast and Versatile

Physical absorption-desorption

- · Specific energy: ~15 W·h/kg
- Operation Temperature : -40 ~ 85°C
- · Charge/discharge efficiency : 99.2 ~ 99.8 %
- Specific Power : ~ 18 kW/kg
- · Cycle durability: 1000k Cycles

·Ultracapacitor

Li-ion Battery



High Energy

Chemical reaction

- · Specific energy: ~200 W·h/kg
- Operation Temperature : 0 ~ 45°C
- $\cdot \, \text{Charge/discharge efficiency} : 80\text{--}90\%$
- · Specific Power: ~0.2 ~ 0.4 kW/kg
- · Cycle durability: 0.4k Cycles (100% DoD basis)

· Li-ion Battery

Ultracapacitor + Li-ion Battery



By combining Ultracapacitor and Li-ion battery

Ultracapacitor provides substantial benefits in terms of performances battery life and energy economy

- $\boldsymbol{\cdot}$ To improve the application efficiency and energy economy over variable operating conditions
- \cdot To assure reliable performance and fast response even with battery degradation
- · To extend battery life by shaving peak load



Cell LS Materials has more than 45 types of cells in mass production

22Ø Series PCB mounting type cell

Series	Rated Voltage	Capa citance	Part No.	Max. ESR(DC)	Max. Current	Leakage Current	Max. Stored Energy	Weight	Туре	Dimension
	V	F		mΩ	А	mA	Wh	kg		Ø x mm
	2.8	100	LSUC 002R8S 0100F EA	9.0	74	<0.3	0.10	0.023		22 x L46
22		120	LSUC 002R8S 0120F EA	9.0	81	<0.4	0.13	0.023	Snap-in	22 x L46
	3.0	100	LSUC 003R0S 0100F EA	9.0	79	<0.3	0.12	0.023		22 x L46

33Ø Series PCB mounting type cell

Series	Rated Voltage	Capa citance	Part No.	Max. ESR(DC)	Max. Current	Leakage Current	Max. Stored Energy	Weight	Туре	Dimension
	V	F		mΩ	А	mA	Wh	kg		Ø x mm
33	2.8	360	LSUC 002R8L 0360F CU03	3.2	234	<1.0	0.39	0.065	Lug	33 x L61

35Ø Series PCB mounting type cell

Series	Rated Voltage	Capa citance	Part No.	Max. ESR(DC)	Max. Current	Leakage Current	Max. Stored Energy	Weight	Туре	Dimension
	V	F		mΩ	А	mA	Wh	kg		Ø x mm
		320	LSUC 002R8L 0320F EM	2.0	273	<1.0	0.34	0.078	Lug	35 x L61
	2.8	350	LSUC 002R8L 0350F EA	3.2	231	<1.0	0.38	0.072		35 x L61
		400	LSUC 002R8L 0400F EA	3.0	255	<1.0	0.43	0.080		35 x L66
		450	LSUC 002R8L 0450F EA	3.0	268	<1.0	0.49	0.088		35 x L71
35		600	LSUC 002R8L 0600F EA	3.2	288	<1.3	0.65	0.090	Lug or	35 x L71
		720	LSUC 002R8L 0720F EA	2.0	413	<1.5	0.78	0.130	Snap-in	35 x L105
		380	LSUC 003R0L 0380F EA	3.2	257	<1.0	0.47	0.072		35 x L61
	3.0	430	LSUC 003R0L 0430F EA	3.0	282	<1.0	0.53	0.080		35 x L66
		480	LSUC 003R0L 0480F EA	3.0	295	<1.2	0.60	0.088		35 x L71

60Ø Series Busbar connection type cell

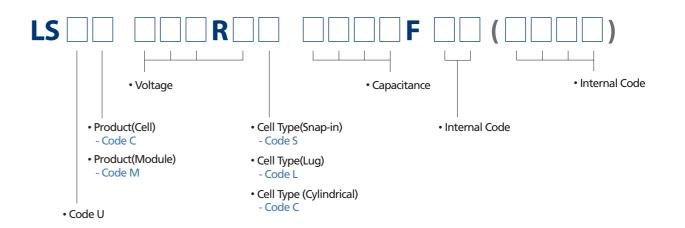
Series	Rated Voltage	Capa citance	Part No.	Max. Max. Leakage Max. art No. ESR(DC) Current Current Stored Energy		Weight	Туре	Dimension		
	V	F		mΩ	А	mA	Wh	kg		Ø x mm
	2.7	650	LSUC 002R7C 0650F NH	0.57	640	<1.5	0.65	0.200		60 x L51.5
		1200	LSUC 002R7C 1200F NH	0.33	1160	<2.7	1.21	0.280		60 x L74
		1500	LSUC 002R7C 1500F NH	0.28	1426	<3.0	1.51	0.320		60 x L85
60		2000	LSUC 002R7C 2000F NH	0.27	1753	<4.0	2.02	0.380	المعاشما	60 x L102
60		3000	LSUC 002R7C 3000F NH	0.23	2396	<5.0	3.03	0.515	Cylindrical	60 x L138
	2.85	3400	LSUC 02R85C 3400F NH	0.23	2719	<8.0	3.83	0.515		60 x L138
	3.0	3000	LSUC 003R0C 3000F NH	0.23	2663	<5.0	3.75	0.515		60 x L138
		3400	LSUC 003R0C 3400F NH	0.23	2800	<8.0	4.25	0.515		60 x L138

• Max. Current : Non-repeated (Calculated value)

Products



Cell/Module Part No. Rule



Charge the, World LS Ultracapacitor 09

[•] Operating Temperature Range : -40 ~ 65°C

Module LS Materials has more than 20 types of modules in mass production

PCB type series PCB type Series is modules built up with 220 & 330 series cells on PCB board

Part No.	Rated Voltage	Capa citance	Max. ESR(DC)	Max. Continuous Current	Leakage Current	Stored Energy	Weight	Balancing	Monitoring	Dimension
. 10.	V	F	mΩ	А	mA	Wh	kg			L x W x H (mm)
LSUM 016R8L 0058F EA	16.8	58	22	20	<11.0	2.3	0.7	Active or Passive	-	245 x 47 x 76.6
LSUM 168ROL 0005F EA	168	5.8	240	12	<25.0	22.7	6.5	Passive	Temperature(NTC)/Half Voltage monitoring	235 x 367 x 79





LSUM 016R8L 0058F EA

LSUM 168ROL 0005F EA

Busbar type series Busbar type Series is modules built up with 60Ø series cells connected with busbar

Part No.	Rated Voltage	Capa citance	Max. ESR(DC)	Max. Continuous Current	Leakage Current mA	Stored Energy Wh	Weight	Balancing	Monitoring	Dimension L x W x H (mm)
	V	ı	1115.2	_ ^	IIIA	VVII	NY			L X VV X I I (I I II I I)
LSUM 016R2C 0500F EA	16.2	500	1.7	200	<5.0	18.2	5.6	Active or Passive	Temperature(NTC)	67.2 x 416.2 x 175.9
LSUM 032R4C 0250F EA	32.4	250	3.3	150	<11.0	36.5	10.0	Passive	-	137.1 x 426.6 x 184
LSUM 048R6C 0166F EA DC	48.6	166	5.0	130	<5.0	54.5	14.0	Active or Passive	Temperature(NTC)/Over Voltage	194.5 x 419.5 x 177
LSUM 051R3C 0166F EA	51.3	166	5.0	100	<28.5	60.7	12.0	Active or Passive	Temperature(PTC)/Over Voltage	590.4 x 136 x 171
LSUM 086R4C 0093F EA	86.4	93	11.3	80	<120.0	96.4	27.0	Passive	Temperature(PT100)	517 x 265 x 210.5
LSUM 129R6C 0062F EA	129.6	62	13.2	240	<5.0	144.6	55.0	Active or Passive	Temperature & Voltage(CAN 2.0B)	720 x 405 x 226









LSUM 016R2C 0500F EA

LSUM 032R4C 0250F EA

LSUM 048R6C 0166F EA DC

LSUM 051R3C 0166F EA








LSUM 086R4C 0093F EA

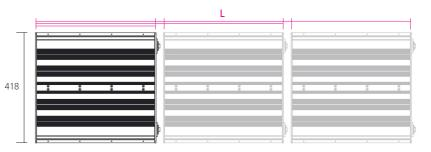
LSUM 129R6C 0062F EA

- Leakage Current can be changed by Balancing method
- NTC Thermistor & Group voltage monitoring is analog method
- Customized module can be supplied under the customer's requirement Max Continuous Current : $\Delta T = 40^{\circ}$ C

CTC Description

CTC (Cell to Cell) series module can be made up with connected cells (60Ø Series cell) at customer's request The CTC module can be made from 16V up to 108V without additional development with extendable module case





Monitoring for CTC series module

Temperature Temperature sensor interface		Connector	Cell voltage monitoring	Balancing	
NTC Thermistor	Analog	4pin	OVA(Optional)	Active or Passive	

CTC Series CTC (Cell To Cell) series module is available from 16V to 108V, is extendable and customizable without additional costs to the customer

Part	Adaj	oted Cell Mod	ule	Rated	Capa	Max.	Max. Continuous	Leakage	Stored	\	ht Dimension	
No.	Rated Voltage	Capacitance	Series	Voltage	citance	ESR(DC)	Current	Current	Energy	Weight	Dimension	
	V	F	Jenes	V	F	mΩ	А	mA	Wh	kg	L x W x H (mm)	
LSUM 048R6C 0066F EA YJ	- - - - 2.7	1200 -	18	48.6	66	7.2	160	< 2.7 (Active)	21.7	10.3	279 x 418 x 71	
LSUM 064R8C 0050F EA YJ			24	64.8	50	9.6	130	< 27 (Passive)	29.2	13.2	362 x 418 x 71	
LSUM 048R6C 0083F EA YJ		1500	18	48.6	83	6.1	180	< 3.0 (Active)	27.2	11.5	312 x 418 x 71	
LSUM 064R8C 0062F EA YJ		1500	24	64.8	62	8.1	140	< 27 (Passive)	36.2	14.8	406 x 418 x 71	
LSUM 048R6C 0111F EA YJ		2000	18	48.6	111	5.9	180	< 4.0 (Active)	36.4	13.5	363 x 418 x 71	
LSUM 064R8C 0083F EA YJ	_	2000	24	64.8	83	7.8	150	< 27 (Passive)	48.4	17.5	474 x 418 x 71	
LSUM 048R6C 0166F EA YJ		3000	18	48.6	166	5.0	200	< 5.0 (Active)	54.5	17.2	471 x 418 x 71	
LSUM 064R8C 0125F EA YJ		3000	24	64.8	125	6.7	160	< 27 (Passive)	72.9	22.5	618 x 418 x 71	
LSUM 016R2C 0250F EA AG		1500			250	2.0	150	< 3.0 (Active) < 27 (Passive)	9.1	3.9	311 x 166 x 70	
	2.7		6	16.2				. ,				
LSUM 016R2C 0500F EA AG		3000	,	. 5.2	500	1.7	200	< 5.0 (Active)	18.2	5.9	470 x 166 x 70	
								< 27 (Passive)	-		1707.1007.70	







LSUM 048R6C 0166F EA YJ

LSUM 016R2C 0500F EA AG

LSUM 016R2C 0250F EA AG

Charge the, World LS Ultracapacitor 11

Ultracapacitor Biz. History

Longest history in the ultracapacitor industry LS ultracapacitor has 19 years of history in the ultracapacitor industry



Markets for LS Ultracapacitors



- · Numerous charge & discharge cycles, long life span
- · Peak power shaving, minimizing power infrastructure investment
- · Energy saving



Wind Turbine

- Maintenance free in all environments and long service life
- · Ultra-safe, eliminating concerns for fire or explosion



Power Quality Solution (UPS)

- •Instant back up for voltage sag or dip
- Maintenance free for up to 20 years
- · Ultra-safe, eliminating concerns for fire or explosion



Hybrid Heavy Equipment

- •Peak power shaving, downsizing motor and engine requirement
- Improve fuel economy and meet emission regulations
- · Long service life and maintenance free



Passenger Car and Vehicle

- Stabilize DC power supply and extend battery life •Improve fuel economy by reducing
- alternator loadings · Jumpstart in all seasons



Transportation

- Numerous charge & discharge cycles, maintenance free
- · Capture regenerative braking energy, improving energy efficiency
- · Ultra-safe, eliminating concerns for fire or explosion



Hybrid Harbor Crane

- · Peak shaving and reduction, improving crane reliability
- · Significant savings in power infrastructure investment
- Long term return in energy savings



HEV (Hybrid Electric Vehicle)

- Provide peak power, extending battery life
- Capture regenerative braking energy
- Jumpstart in all seasons



Photovoltaic and Solar Lighting

- Provides a reliable ESS solution in extreme environments
- · Long service life and maintenance free



- · Adaptable and serviceable in all environments • Maintenance free, excellent investment
- Instant and huge power supply





•OHSAS18001:2007



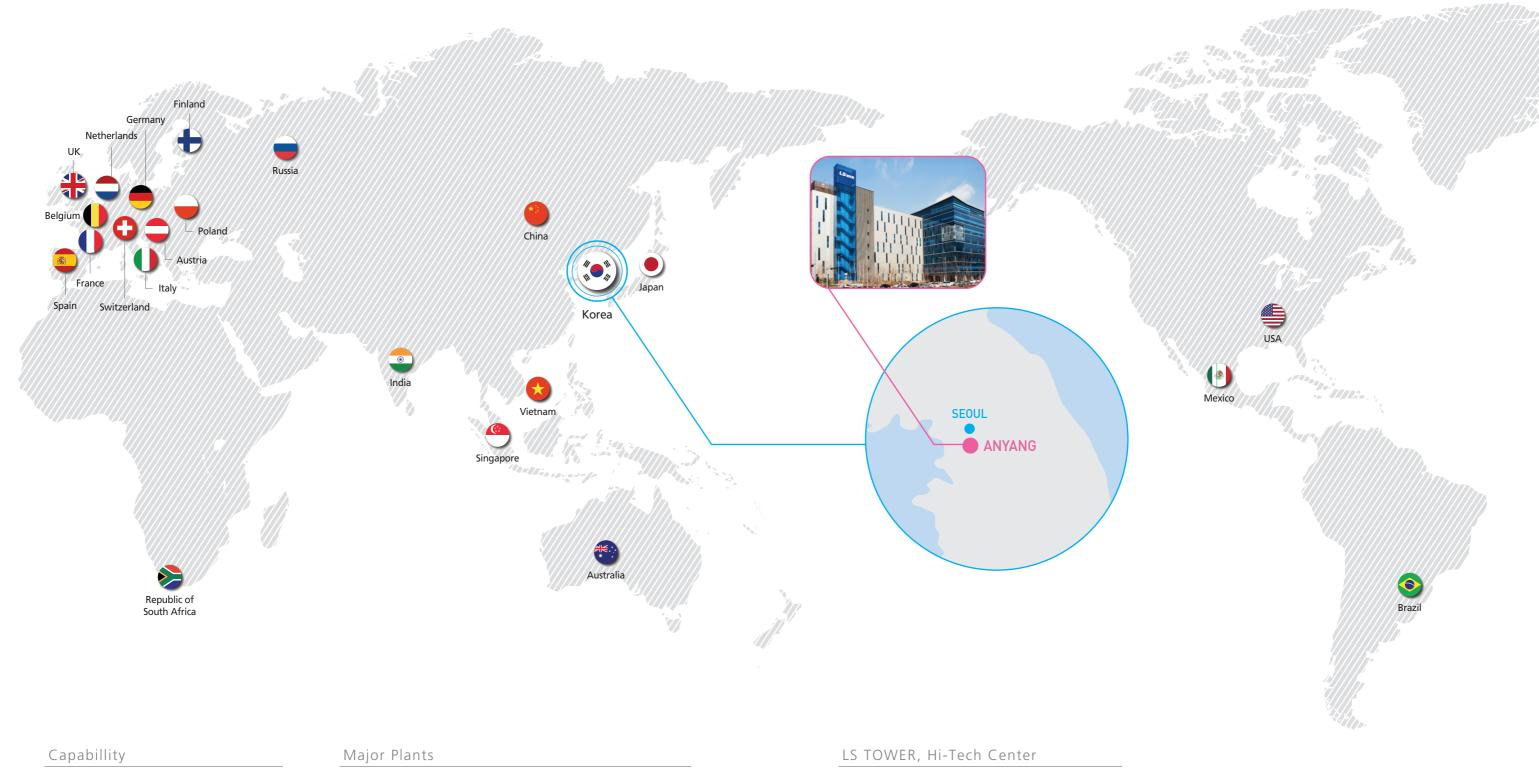
• UL Certification

•ISO 14001:2015

LS Materials. Anyang Hi-Tech Center

LS Ultracapacitor

LS Materials Sales Network





- · Mid size cell : 4M/Yr
- · Cylindrical cell: 1M/Yr
- · Module: 300K/Yr



- · Global No.1 ultracapacitor manufacturer
- · Develop high-voltage, ultra-low resistance products, and new technology-applied modules





Head office, Ultracapacitor plant